
This article was downloaded by: On: *19 January 2011* Access details: *Access Details: Free Access* Publisher *Taylor & Francis* Informa Ltd Registered in England and Wales Registered Number: 1072954 Registered office: Mortimer House, 37-41 Mortimer Street, London W1T 3JH, UK



International Journal of Polymeric Materials

Publication details, including instructions for authors and subscription information: http://www.informaworld.com/smpp/title~content=t713647664

Synthesis and Properties of Thienylorganosilanes and -Siloxanes

Lotari M. Khananashvili^a; Tsisana N. Vardosanidze^a; Elza G. Markarashvili^a; Nino O. Kupatadze^a ^a Tbilisi State University, Tbilisi, Georgia

To cite this Article Khananashvili, Lotari M. , Vardosanidze, Tsisana N. , Markarashvili, Elza G. and Kupatadze, Nino O.(1992) 'Synthesis and Properties of Thienylorganosilanes and -Siloxanes', International Journal of Polymeric Materials, 17: 3, 195 - 203

To link to this Article: DOI: 10.1080/00914039208041114 URL: http://dx.doi.org/10.1080/00914039208041114

PLEASE SCROLL DOWN FOR ARTICLE

Full terms and conditions of use: http://www.informaworld.com/terms-and-conditions-of-access.pdf

This article may be used for research, teaching and private study purposes. Any substantial or systematic reproduction, re-distribution, re-selling, loan or sub-licensing, systematic supply or distribution in any form to anyone is expressly forbidden.

The publisher does not give any warranty express or implied or make any representation that the contents will be complete or accurate or up to date. The accuracy of any instructions, formulae and drug doses should be independently verified with primary sources. The publisher shall not be liable for any loss, actions, claims, proceedings, demand or costs or damages whatsoever or howsoever caused arising directly or indirectly in connection with or arising out of the use of this material.

Intern. J. Polymeric Mater., 1992, Vol. 17, pp. 195–203 Reprints available directly from the publisher Photocopying permitted by license only © 1992 Gordon and Breach Science Publishers S.A. Printed in the United Kingdom

Synthesis and Properties of Thienylorganosilanes and -Siloxanes

LOTARI M. KHANANASHVILI, TSISANA N. VARDOSANIDZE, ELZA G. MARKARASHVILI and NINO O. KUPATADZE

Tbilisi State University, 3, Chavchavadze Avenue, Tbilisi, 380028, Georgia

(Received February 15, 1992)

By acidolysis reaction of thienylmethyldichlorosilane and 2,5-bis(dimethylchlorosilyl)thiophene synthesis has been conducted of acetoxysilanes which at further partial hydrolytic condensation at reduced temperatures led to the formation of corresponding acetoxysiloxanes.

By hydrolytic condensation of methylthienyldichlorosilane in the presence of an acceptor of chlorine hydride-pyridine, dihydroxysiloxanes were obtained.

Roentgenostructural analysis of 1,3-dihydroxy-1,3-dimethyl-1,3-dithienylsiloxane has shown that both atoms of oxygen of the compound molecule participate in the formation of hydrogen bonds being the donors and the acceptors at the same time.

Heterofunctional condensation of dichloro- and dihydroxysiloxanes led to the formation of six- and eight-membered organosiloxanes with one or two methylthienylsiloxy bonds in the cycle.

Studies of biological activity of the synthesized compounds have shown that their bactericidal properties prevail over those of the known bactericide "Cineb." Oligomethylthienyl(diphenyl)siloxane might be used as a basis for oil- and benzo-resistant lubricants, as to α,ω -diacetoxythienylmethylsiloxanes, they exert influence on the kinetics of vulcanization of rubber mixtures on the basis of carbon elastomers preventing thus their premature vulcanization.

KEY WORDS Thienylorganosilanes, thienylorganosiloxanes.

INTRODUCTION

It is known,¹ that thienylorganochlorosilanes under hydrolysis in the strong-acid media are not stable, due to the fact that in the presence of evolving chlorine hydride at room temperature, thienyl group tends to cleave off from the silicon atom, hindering thus the formation of high molecular thienyl-containing compounds.

With this in view, synthesis of new thienyl-containing acetoxyderivatives of organosilicon monomers becomes of special interest, for, at their hydrolysis, acetic acid may in the least extent affect the thienyl group at the silicon atom.

EXPERIMENTAL SECTION

Synthesis of thienyl-containing acetoxysilanes. 1 mole of thienyl-containing silane was poured into a four-neck flask equipped with mechanical stirrer, thermometer,

dropping funnel and condenser. The flask was heated over oil bath at $40-50^{\circ}$ C in the mixture and 0.4 mole of freshly distilled acetic oxide was added from dropping funnel, at constant stirring, at a rate of 2-3 drops per sec. until 10 ml of it was added to the flask. Then, temperature was raised to $60-70^{\circ}$ C until complete evaporation of acetyl chloride. The flask was then heated to $120-130^{\circ}$ C in the mixture to remove excess of acetyl oxide, reaction mass was distilled under vacuum.

Synthesis of thienyl-containing dihydroxysilanes and siloxanes

0.2 mole of aniline was poured into a three-neck flask, equipped with a mechanical stirrer, dropping funnel and reflux condenser; 250 ml of dry ether and 0.2 mole of water were added. The obtained mixture was cooled to $-20^{\circ}C \div 20^{\circ}C$ and 0.1 mole of thienylmethyldichlorosilane in 100 ml of ether was added dropwise.

After complete adding of the whole chlorosilane reaction mixture was stirred and refluxed for 1 hr. Muriatic aniline residue formed during reaction was filtered over Buchner filter, and solvent was removed in the vacuum under water-jet pump. The residue was dissolved in toluene and left at -5° C for 24 hr to give crystals.

Heterofunctional condensation of α, ω -dihydroxydiorganosiloxanes with diorganodichlorosilanes or -siloxanes

To a mixture of 0.2 mole of pyridine in 100 ml of absolute ether, 0.1 mole of α,ω dihydroxydiorganosiloxane and dichlorodiorganosiloxane or -silane were added dropwise and synchronously, at room temperature. The mixture was heated for 5 hr at 30°C, cooled, residue was filtered, ether layer was washed for several times by distilled water and dried over Na₂SO₄. After evaporation of ether, the residue was distilled under vacuum or recrystallized from hexane.

Hydrolysis of methylthienyldiacetoxysilane

a) To a mixture of 72 g of water and 120 ml of ethyl ether, at -3° C 24 g of methylthienyldiacetoxysilane in 60 ml of ether was added and mixed at room temperature for 3 hr; ether layer wash washed and the residue dried. White powdery compound was obtained; recrystallization of it from toluene yielded 30.3 g (47.5%) of trimethyltrithienylcyclotrisilane (XXVIII); recrystallization from hexane yielded 16.8 g (19%) of tetramethyltetrathienylcyclotetrasiloxane (XXIX).

b) Likewise, from 24 g of methylthienyldiacetoxysilane in 60 ml of ether, 108 g of water and 120 ml of sulfuric ether 13.82 g of the compound XXVIII with the yield of 33% and 20.76 g of the compound XIX with the yield of 37% were obtained.

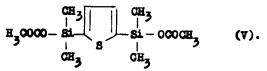
c) Likewise, from 24 g of thienyldiacetoxysilane in 60 ml of ether, 108 g of water and 120 ml of sulfuric ether, 17.89 g of the compound XXVIII and 41.74 g of the compound XXIX were obtained with the yields of 28% and 49% correspondingly.

RESULTS AND DISCUSSION

By interaction of thienyl-containing dichlorosilanes and acetyloxide, corresponding organothienyldiacetoxysilanes have been synthesized:

 $RR' SiCl_2 + 2(CH_3CO)_2O \rightarrow RR' Si(OCOCH_3)_2 + 2CH_3COCl$

Acetylation of 2,5-bis(dimethylchlorosilyl)thiophene yielded 2,5-bis(dimethylacetoxysilyl)thiophene:



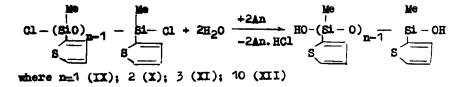
Partial hydrolytic condensation of diacetoxymethylthienylsilane at various temperatures led to the formation of α,ω -diacetoxysiloxanes:

$$(n+1) \text{MeRSi}(000 \text{ CH}_3)_2 + nH_2 0 \xrightarrow{-nCH_3000\text{ H}_3} H_3 \text{COOD} - \frac{1}{n} COCH_3 \\ H_3 \text{COOD} + H_3 \text{COOD} + \frac{1}{n} COCH_3 \\ H_3 \text{COOD} + \frac{1}{n} COCH_3 + \frac{1}{n}$$

Physico-chemical characteristics of the synthesized compounds are presented in Table I.

IR spectra of the obtained thienylacetoxysilanes and -siloxanes show strong absorbtion bands at 705 and 1220 cm⁻¹, moderate bands at 1500, 1520 and 1800 cm⁻¹, and weak band at 3035 cm⁻¹ characteristic for C—S bands; absorbtion bands in the region of 1700–1770, 1190–1250, 925–770 characteristic for C=O bonds, and intense absorbtion bands at 1000–1100 cm⁻¹ speak in favor of the presence of Si–O–Si bonds in the compounds (VI-VIII).

Methylthienyldihydroxysilane and α,ω -dihydroxymethylthienylsiloxanes were obtained by hydrolysis reaction of methylthienyldichlorosilane and α,ω -dichloromethylthienylsiloxanes at low temperatures in the presence of an acceptor of HCl—aniline.



The obtained compounds IX and X are colorless crystalline ones, compound XI is easy mobile liquid, and XII—oily substance.

	Physic	hysico-chemical	u character	istics, elem	iental ana	lysis and y	ields of th	nenyl-con	taining ac	ctoxyshanes and -shoxanes	loxanes		
										Element composition	-		
	bp, °C Mare منا			MR	R	2	£	Found	nd		Cal	Calcd	
Z Z	pressure, mm	n ^{DC}	d_{4}^{20}	Found	Calcd	Found	Calcd	s	S	Formula	s	ĩ	Yield
	115-116(2)	1.4915	1,1821	60	59,78	200	224	11,2	11,80	C,H ₁₂ O,SSi	11,94	11,8	96
II.	118(1)	1.515	1.441	67	66,70	325	323	9,89	8,57	C,H,BrO,SSi	06'6	8,66	98,7
III.	181(1)	1,552	1,423	70	69,30	310	313	20,68	8,78	C ₁ ,H ₁ ,O ₅ Si	20,51	8,97	92,4
N.	157(1)	I		1	1	319	320	10,21	8,77	C ₁ ,H ₁ ,O ₃ Si	10,0	8,75	99,2
, V	114(1)	1,486	1,146	62	79,23	314	316	10,35	17,62	C ₁₂ H ₂₀ O ₅ SSi ₂	10,12	17,72	97,1
VI.	182(2)	1,499	1,275	91	91,36	389	396	16,23	14,69	C ₁₄ H ₁₈ O ₅ S ₂ Si ₂	16,16	14,56	40,3
VII.		1			I	1240	1238	20,77	18,34	C44H54O11S8Si8	20,64	18,11	56,2
VIII.		I		1		1668	1664	21,42	18,67	C ₅₉ H ₇₂ O ₁₄ S ₁₁ Si ₁₁	21,15	18,50	42,9

TABLE I

Physico-chemical characteristics. elemental analysis and vields of thienvl-containing acetoxysilanes and -siloxanes

198

Downloaded At: 12:59 19 January 2011

L. M. KHANANASHVILI et al.

Structures of the synthesized compounds were verified by IR and PMR spectra and that of 1,3-dihydroxy-1,3-dimethyl-1,3-dithienyldisiloxane by roentgenostructural analysis.

PMR spectra of the compounds IX-XII are characterized by the peaks at 0.34 ppm for Me groups and at 7.16-7.70 ppm for a thienyl group.

Roentgenostructural studies showed that crystals of the compound X were monowedged: a = 11854 (2), b = 21,436 (3), c = 6,3322 (4) Å, V = 1522,7 (6) Å, m = 302. $\alpha_{calcd} - 1,32$ g/cm³, Z = 4. $C_{10}H_{14}O_3S_2Si_2$ is a spatial $\rho^2 1/b$ group.

Roentgenograms of the compound X revealed statistical disbalance of thienyl rings due to coexistance of molecules (in approximately 1:1 ratio) with different orientations of thienyl fragments arranged around the Si—C bonds at 180° in relation to each other (Figure 1). There are seven hydrogen bonds of O—H. . .O with silanol groups in the crystals.

Molecules of the compound X in the crystals are pooled into symmetric centre dimers around the centres of symmetry (0.5; 0.5; 0) by hydrogen bonds of O(I)—HO(I). . . O(2) /distances 0. . . 0.2, 702 (7) Å, H. . . O 2.14 (6) Å, angle of OHO 150 (6) Å/. Dimer, in its turn, is packed in endless columns, extended along orientation on behalf of H bonds of O(2)—HO(2). . . O(I) /distances 0. . . 0.2, 741 (7) Å, H. . . O 2.14 (6) Å, angle OHO 162 (6) Å (Figure 2).

Thus, the data of roentgenostructural analysis testify that both oxygen atoms of the compound X participate in the formation of hydrogen bonds being the donors and the acceptors at the same time.

Thienyl-containing organocyclosiloxanes with different organic radicals at the silicon atom were obtained by the method of heterofunctional condensation. Sixand eight-membered organocyclosiloxanes with one methylthienylsiloxy ring in the cycle were synthesized by the authors, by interaction of methylthienyldichlorosilane and 1,3-dihydroxytetra- and 1,5-dihydroxyhexaorganosiloxanes in the absolute ether medium in the presence of pyridine:

$$\begin{array}{c} \underset{R}{\overset{R}{\longrightarrow}} \\ \text{MeThSiCl}_{2} + \text{HO} - (\overset{siO}{\text{SiO}})_{n} - \text{H} & \frac{+2\text{Py}}{-2\text{Py}, \text{HCl}} & \text{MeThSi}_{-} & (\text{OSiRR}')_{n} \\ \\ \underset{R}{\overset{i}{\longrightarrow}} \\ \text{where at } n=2; & R=R' = \text{Me} & (\textbf{XIII}); & R=\text{Me}, & R' = \text{Vin} & (\textbf{XIV}); \\ \\ & R=\text{Me}, & R' = -\text{CH}_{2}\text{Cl} & (\textbf{XV}); & R=\text{Me}, & R' = \text{Ph} & (\textbf{XVI}); \\ \\ & R=R' = \text{Ph} & (\textbf{XVII}) \\ \\ & \text{at } n=3; & R=R' = \text{Me} & (\textbf{XVIII}); & R=\text{Me}, & R' = \text{Vin} & (\textbf{XII}); \\ \\ & R=\text{Me}, & R' = \text{Ph} & (\textbf{XX}); & R=R' = \text{Ph} & (\textbf{XXI}); \\ \\ & Th=-\bigcup_{S} \\ \end{array}$$

Organocyclosiloxanes with two methylthienylsiloxane bonds in the cycle were obtained in similar conditions by interaction of 1,3-dihydroxy-1,3-dimethyl-1,3-

dithienyldisiloxane and different alkyl(aryl)dichlorosilanes and 1,3-dichlorotetraalkyl(aryl)disiloxanes. The reaction proceeds according to the scheme:

Me Me R R R
HO
$$-Si = O - Si = OH + Cl - (SiO)_{n-7}$$
 $Si = Cl + 2Py$
Th Th Th R' R
(MeThSiO)_2 - (SiRR'O)_n
where at n=1; R=Me, R'=Ph (XXII); R=R'=Ph (XXIII);
n=2; R=R'=Me (XXIV); R=R'=Ph (XXV);
R=Me, R'=Ph (XXVI); R=Me, R'=Vin (XXVII).
The \int_{S}

Study of the reaction of hydrolytic condensation of methylthienyldichlorosilane in strong acid medium has shown that the yield of methylthienylcyclosiloxanes is insignificant due to thienyl group tearing off from the silicon atom. Thus, hydrolytic condensation of methylthienyldiacetoxysilans was conducted at different temperatures. As a result, a mixture of six- and eight-membered methylthienylcyclosiloxanes with total yield of 70% was obtained. Hence, the reaction proceeds mainly by the following scheme:

MeThSi(000CH₃)₂ + nH₂0
$$\xrightarrow[-(n-1)CH_3COOH]{}$$
 MeThSi - (0Si MeTh)_n,
where Th= $\begin{bmatrix} 1 \\ 5 \end{bmatrix}$ n=2 (XXVIII); 3 (XXIX).

Low temperature conditions $(-3^{\circ}C)$ of reaction led to the formation of a sixmembered cycle mainly (XXVIII), while at room temperatures, eight-membered cycle was preferentially obtained.

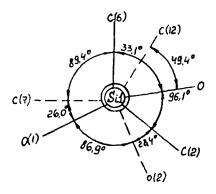
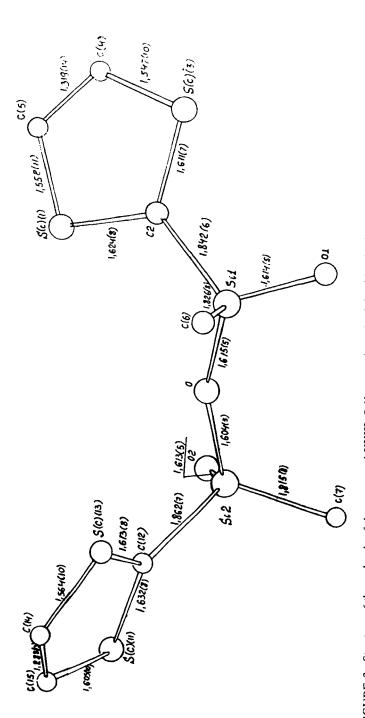


FIGURE 1 Newman projection along the line of Si(1). . .Si(2) atoms linked with atoms of si(1) and Si(2).





×	Calcd Found Calcd	283 290	300 314 10.2	559	410 414 7.53	5,38	364 8,81	105.71 421 400 8,1 27.5 0	550 5.90	736 4.29	16,34	428 15.19	432 13,97	8 671 680 9,28		528 12,19 16,01 (_	1 03 0L FLL 3LV
MR	d ²⁰ Found Ca	1.0735 74	1.046 82	1,1828 85	1,1249 115 1	1,210 150 1]	1,108 105 1	1				1.1035 113 1	1,1434 190 191		1		1
	^{og} u du	- 1,4608	— 1,442	- 1,503	- 1,535	162-163 1,5898		123-125 1,4695		177-178 —	122-123	129-130 —	- 1,4705	140-142 1,562		132-133	126-128 —	37_38
bp, °C Merc. col.	Yield pressure, % mm																	

Ļ	
n	
<	

TABLE II

Downloaded At: 12:59 19 January 2011

L. M. KHANANASHVILI et al.

In PMR spectra of the compounds XIII–XXIX resonance signals characteristic to methyl groups were observed at 0.35 ppm, and those characteristic to thienyl groups were seen in the region of 7.16–7.70 ppm. Compound XV revealed chemical shift in the region of 3.45 ppm for chloromethyl groups, and the compounds XIV, XIX and XXVII in the region of 5.35 showed shifts characteristic for vinyl groups.

Physico-chemical characteristics of the synthesized compounds are given in Table II.

RESULTS

By the reaction of acidolysis of thienyl-containing dichlorosilanes corresponding acetoxysilanes have been synthesized for the first time.

Hyrolytic condensation of thienylmethyldichlorosilanes and diacetoxysilanes yielded, correspondingly, α,ω -dihydroxymethylthienylsiloxanes and thienylmethylcyclosiloxanes. By the method of heterofunctional condensation of methylthienyldichlorosilane (or siloxane) with dihydroxyorganosiloxanes, six- and eight-membered organocyclosiloxanes, with one or two methylthienylsiloxy rings in the cycle, have been synthesized.

Roentgenostructural analysis of 1,3-dihydroxydimethyldithienylsiloxane verified that both oxygen atoms of the molecule participate in the formation of hydrogen bonds, being the donors and the acceptors at the same time.

Reference

1. W. C. Hamman, C. F. Hobbs, and D. J. Bauer, Methyl(2-Thienyl) and methyl(2-furyl)cyclopolysiloxanes. J. Amer. Chem. Soc., 89, N12, p. 2841-2845 (1967).